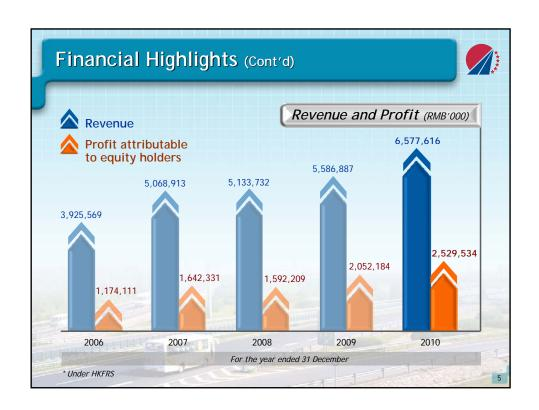




inancial Highlights				
	2010	2009		
(RMB'000)	For the year ended 31 December			
Revenue Cost of sales	6,577,616 (2,977,290)	5,586,887 (2,515,978)		
Gross profit Other income Administrative expenses Finance costs Shares of profits of associates Gain on disposal of an associate Changes in fair value of held-for-trading investments	3,600,326 51,388 (133,012) (366,610) 213,787 127 11,315	3,070,909 23,763 (136,498) (392,379) 174,212 - 13,105		
Profit before tax Income tax expense	3,377,321 (792,652)	2,753,112 (650,477)		
Profit for the period Attributable to: Equity holders of the Company Minority interests	2,584,669 2,529,534 55,135	2,102,635 2,052,184 50,451		
Earnings per share - Basic (RMB per share)	0.50	0.41		

















				_		
Road/Bridge	Average daily traffic volume (vehicle / day)			Average daily toll revenue (RMB'000 / day)		
	2010	2009	Change (%)	2010	2009	Change (%)
Shanghai-Nanjing Expressway	55,913	50,906	9.83	11,414.1	9,732.2	17.28
Shanghai-Nanjing Section of G312	21,094	22,337	-5.56	344.3	366.1	-5.96
Nanjing Section of Nanjing-Lianyungang Highway	5,828	5,230	11.43	138.6	111.7	24.04
Guangjing Expressway	37,500	34,201	9.65	645.6	563.4	14.60
Xicheng Expressway	39,325	36,337	8.22	1,153.6	1,025.7	12.47
Jiangyin Yangtze Bridge	44,009	40,021	9.96	2,148.7	1,915.1	12.20
Sujiahang Expressway	33,776	30,067	12.33	2,459	2,174.9	13.06





